Structural Timber Association

Fire risk induction pack for site workers





Welcome and introduction

To Company/site name

A presentation to provide you with awareness of fire safety on this this site.









SITE WHAT YOU NEED TO KNOW SAFE



SITE YOUR ACTIONS







- 1. Fire is a hazard
- 2. The structure of the building is **Timber Frame** /CLT/ Sips
- Timber Frame /CLT/ Sips is a <u>high risk</u> fire hazard







The potential for fire to break out

WHAT YOU NEED TO KNOW

On every construction site there are:

- 1. Combustible materials
- 2. Waste piles
- 3. Processes that create heat and heat can cause combustion of materials

Be aware of fire as a hazard







Your liability; we all have responsibility

WHAT YOU NEED TO KNOW

- 1. The risks of fire are being pointed out to you
- 2. You have a legal obligation to follow or comment on the site fire safety plan
- 3. You can be legally liable if you endanger lives of those working on the site or people outside the site boundary.

Legal duties from CDM 2105 & Fire safety Regulation





SITE SITE RISK MITIGATION

Be aware that this site

- 1. Has been reviewed for the fire risk
- 2. There is a fire safety plan which you must comply with (a copy will have been handed to you)
- 3. The fire safety plan summary will be on fire point boards / notice boards around the site







Site fire safety plan

SITE RISK MITIGATION

Fire

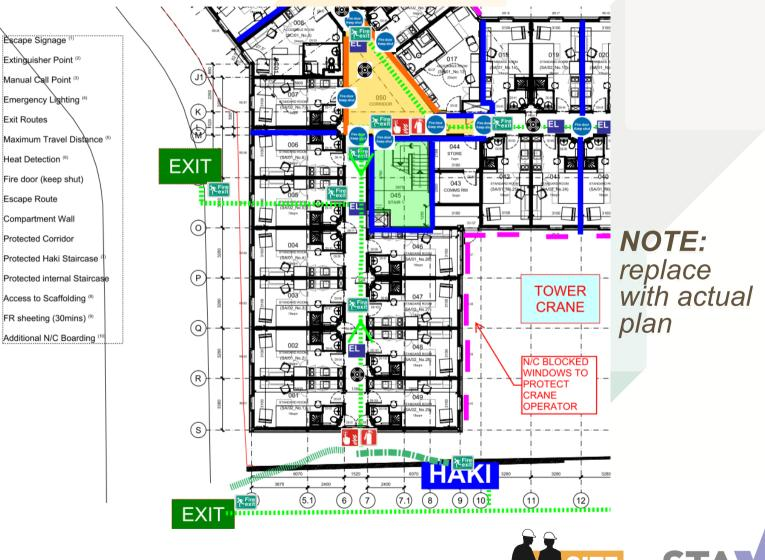
ľ

EL

5M

0

.....



















Fire point boards continued.../

- Fire alarm activation point
- Fire safety plan layout.
- Names of fire safety officer /marshals
- What you do if a fire occurs
- Location of portable fire extinguishers







Site fire officer / marshal

FIRE OFFICER: FRED JONES	FIRE MARSHAL: GRACE STEER
Picture of Fred Jones	Picture of Grace Steer:







Temporary fire doors

- Doors noted on the fire safety plan
- <u>Must</u> be closed









This site has a tidy policy



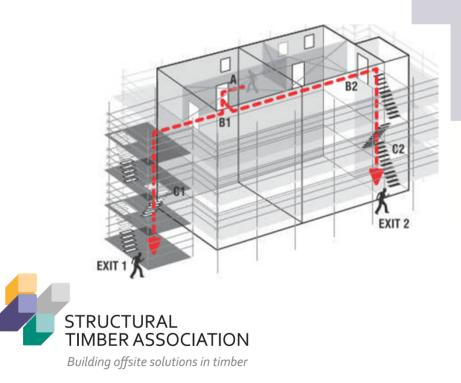


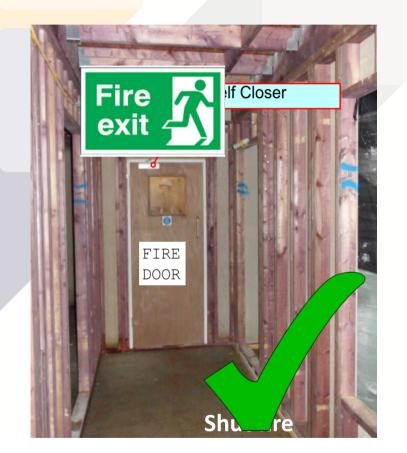




Escape routes

- Know where your escape routes are
- keep escape routes clear











SITE RISK MITIGATION

Required for all **works that cause heat or sparks** e.g.:

- Welding / soldering pipes, hot asphalt
- Cutting, diamond drilling









Processes that need work permits

SITE RISK MITIGATION

Required for works that cause a failure in the risk mitigation e.g.:

- Removing fire stopping / mineral wool in fire robust walls
- Storage of flammable materials
- Moving cameras or alarms
- Changing fire doors /boarded windows













Action to take if a fire starts

- If you spot it set off a fire alarm
- Only attempt to extinguish a fire if you are competent and trained to do so
- Evacuate the building by nearest clear escape and go to the muster point
- Do not stay to collect your tools







Support your safety

YOUR ACTIONS

- 1. The site fire safety officer / marshals on this site are noted on the fire point boards
- 2. Any concerns about activities on site should be actioned by your line management
- 3. If you are concerned that actions are being ignored and you consider it a fire safety issue phone the HSE Complaints team (CAT) on 0300 003 1647







Report to the site office if:

YOUR ACTIONS

- Smoking on the site other than designated area
- Fire risk activities without Permits to work
- Escape routes are blocked or absent
- Waste piles on site beyond normal tiding process
- Concerns about plant and electrical sources





Site Operative Fire Safety Induction





YOUR ACTIONS

Five key rules

- 1. To be familiar Fire Boards & Fire Safety plan
- 2. Take part in the fire drills
- 3. No smoking except in designated area.
- 4. Understand where **work permits** a re needed
- 5. Tidy site clear escape routes / no combustible piles





SITE WHAT YOU NEED TO KNOW SAFE





Sign to agree you are aware of site fire safety



